



# Crossed Roller Bearings

Technical Information



## HIWIN INDUSTRIE 4.0 Best Partner



#### Multi-Axis Robot

Pick-and-place / Assembly / Array and packaging / Semiconductor / Electro-Optical industry /

- Automotive industry / Food industry Articulated Robot
- Delta Robot
- SCARA Robot
- Wafer Robot
- Electric Gripper
- Integrated Electric Gripper
- Rotary Joint



#### Single-Axis Robot

Precision / Semiconductor / Medical / FPD

- KK, SK
- KS, KA
- KU, KE, KC



#### **Torque Motor** Rotary Table

Aerospace / Medical / Automotive industry / Machine tools / Machinery industry

- RAB Series
- RAS Series
- RCV Series
- RCH Series



#### Ballscrew

Precision Ground / Rolled

- Super S series
- Super T series
- Mini Roller
- Ecological & Economical lubrication Module E2
  • Rotating Nut (R1)
- Energy-Saving & Thermal-Controlling (Cool Type)
- Heavy Load Series (RD)
- Ball Spline



#### Linear Guideway

Automation / Semiconductor / Medical

- Ball Type--HG, EG, WE, MG, CG • Quiet Type--QH, QE, QW, QR
- Other--RG, E2, PG, SE, RC



#### Bearing

Machine tools / Robot

- Crossed Roller Bearings
- Ballscrew Bearings
- Linear Bearing
- Support Unit



#### **DATORKER® Robot Reducer**

Robots / Automation equipment /

- Semiconductor equipment / Machine tools
- WUT Type-Combination Type (P) WUI Type-Component Type (C)
- WTI Type-Combination Type (P)
- WTI Type-Sealed type (A)



#### **AC Servo Motor & Drive**

Semiconductor / Packaging machine /SMT / Food industry / LCD

- Drives-D1, D1-N, D2T
- Motors-50W~2000W



#### Medical Equipment

Hospital / Rehabilitation centers / Nursing homes

- Robotic Gait Training System
- Hygiene System
- Robotic Endoscope HolderS



#### Linear Motor

Automated transport / AOI application / Precision / Semiconductor

- Iron-core Linear Motor
- · Coreless Linear Motor
- Linear Turbo Motor LMT
- Planar Servo Motor · Air Bearing Platform
- X-Y Stage
- Gantry Systems



#### Torque Motor & **Direct Drive Motor**

Inspection / Testing equipment / Machine tools / Robot

- Rotary Tables-TMS,TMY,TMN
- TMRW Series
- TMRI Series

## **Contents**

HIWIN Crossed Roller Bearings (CRB Series)	1
Introduction	1
Product Features	1
Specification	1
Types of Crossed Roller Bearings	2
Structure of Sealed Type and Open Type	4
Accuracy	4
Calantin na Consant Dallan Danian	
Selecting a Crossed Roller Bearing	
Dynamic Equivalent Load, P	
Basic Life Rating, L	
Static Equivalent Load, P <sub>0</sub>	
Static Permissible Moment	
Static Permissible Axial Load	
Safety Factor, f <sub>s</sub>	
Example Calculation of the Basic Life Rating and the Safety Factor	
Recommended Fit	9
How to Fix the Bearing and the Design of the Bracket and Mounting Disc	10
Installation Steps	11
Other Information	11
Lubrication	11
Allowable RPM	11
Cautions	11
CRBA Product Specification	12
CRBB Product Specification	13
CRBC Product Specification	
CRBD Product Specification	
CRBE Product Specification	

## **HIWIN Crossed Roller Bearings (CRB Series)**

#### Introduction

HIWIN Crossed Roller Bearings consist mainly of an outer ring, an inner ring and a number of rollers and spacers. The rollers lie between the inner ring and the outer ring. The spacer is placed between rollers to prevent mutual friction and decrease torque resistance for rotation. In addition, the surface of the roller and the rolling track are in linear contact. When the bearing is loaded, the loading area will be very large. Thus, the elastic deformation will be less, and the bearing will achieve longer service life. Each roller in a Crossed Roller Bearing is crossed at a 90° angle, allowing loading force from multiple directions at the same time.

HIWIN offers the following six types of Crossed Roller Bearings defined by the following as the split outer ring type (CRBA), the split inner ring type (CRBB), the high rigidity type (CRBC), the split outer ring with mounting holes (CRBD), the high rigidity with mounting holes (CRBE) and the customized type (CRBX). The split outer ring type is suitable for rotating the inner ring. The split inner ring type is suitable for rotating the outer ring. The high rigidity type is suitable for rotating both the inner ring and outer ring. The mounting holes can be used to aid in the assembly. The customized type can be modified to meet the customer requirements. Crossed Roller Bearings possess high rigidity and high rotational accuracy, which can be widely used in industrial automation control, robotics, machine tools, inspection and medical devices.

#### **Product Features**

- Patented design features high loading capacity
- High rigidity
- Accepts loads from all directions at the same time
- Smooth rotation
- Compact, space saving
- Easy installation and adjustment
- · Various bearing types and sizes to accommodate your requirements
- Customized designs available

## Specification

1. Model Code: of bearings. CRB stands for Crossed Roller Bearing. Six types of CRB, which are defined by the following:

CRBD 080 22 A WW C8 P5

A: split outer ring.

B: split inner ring.

C: high rigidity.

D: split outer ring with mounting holes.

E: high rigidity with mounting holes.

X: customized.

2. Bore Diameter: (unit: mm). For example, 080 represents the bore diameter of 80 mm, and 100 represents the bore diameter 100 mm.

3. Width: (unit: mm).

4. Mounting Holes: If left blank, it represents a

bearing without mounting holes.

A represents the bearing with mounting screw holes,

B represents the bearing with same direction counter-bored holes, and

- C represents the bearing with opposite direction counter-bored holes.
- 5. Seal Symbol: WW signifies seals on both sides. NN signifies the open type without seals. Both types have oil holes for lubrication.
- 6. Axial internal clearance: C1 signifies positive clearance with less friction force, while C8 signifies negative clearance without backlash, which will result in an increase of friction force during unloading conditions.
- 7. Accuracy class: General Class 5 (P5), Class 4 (P4), Class 2 (P2), Class D5 (PD5), Class D4 (PD4) and Class D2 (PD2). Please see Tables 1~7 for standard accuracy grades.



Accuracy class

Seal symbol

Width

Mounting holes

Bore diameter

Model code

Internal clearance



## Types of Crossed Roller Bearings

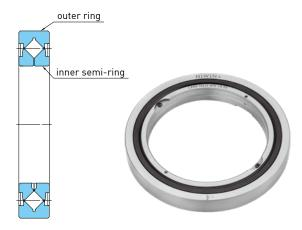
### 1. Split outer ring type (CRBA)

Consists of an inner ring and two outer semi-rings, which is suitable for inner ring rotation.



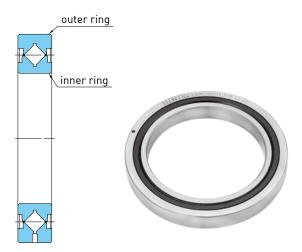
#### 2. Split inner ring type (CRBB)

Consists of two inner semi-rings and an outer ring, which is suitable for outer ring rotation.



#### 3. High rigidity type (CRBC)

Consists of an inner ring and an outer ring, which is suitable for both inner and outer ring rotation.



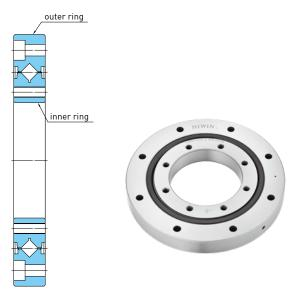
#### 4. Split outer ring with mounting holes (CRBD)

Consists of an inner ring and two outer semi-rings with mounting holes. The mounting holes enable the bearing to be fixed and it is suitable for inner ring rotation .



#### 5. High rigidity with mounting holes (CRBE)

Consists of an inner ring and an outer ring with mounting holes. The mounting holes enable the bearing to be fixed and it is suitable for both inner and outer ring rotation .



## 6. Customized type (CRBX)

The bearing could be designed and modified in accordance with the customers requirements to achieve a more innovative structure. The surface treatment could also be customized to meet the customers' environmental requirements.





## Structure of Sealed Type and Open Type

- 1. Sealed type: The seal will prevent any foreign substance from entering the track as well as preventing lubrication leakage. The sealed type has oil holes for lubrication.
- **2. Open type:** Non-seal structure makes the friction smaller, and it is suitable for low torque application. The open type also equipes with oil holes for lubrication.

## **Accuracy**

Table 1 Bore diameter accuracy

Unit: µm

Nominal bor	e diameters,	liameters, Bore diameter deviations, $\Delta d_{mp}$						
d (r	nm)	P5, P	4, P2	PI	PD5		PD4, PD2	
over	include	high	low	high	low	high	low	
18	30	0	-10	0	-6	0	-5	
30	50	0	-12	0	-8	0	-6	
50	80	0	-15	0	-9	0	-7	
80	120	0	-20	0	-10	0	-8	
120	150	0	-25	0	-13	0	-10	
150	180	0	-25	0	-13	0	-10	
180	250	0	-30	0	-15	0	-12	
250	315	0	-35	0	-18	0	-	
315	400	0	-40	0	-23	0	-	

Notes: 1. "  $d_{mp}$  " means the average of maximum and minimum value of inner diameter.

- 2. HIWIN CRBA, CRBB have accuracy grades of P5, P4, P2, PD5. If you need higher accuracy, please contact HIWIN.
- 3. HIWIN CRBC has accuracy grades of P4, P2, PD4, PD2.
- 4. HIWIN CRBD has accuracy grades of P5, P4. If you need higher accuracy, please contact HIWIN.
- 5. HIWIN CRBE has accuracy grades of P4, P2. If you need higher accuracy, please contact HIWIN.

Table 2 Outside diameter accuracy

Unit: µm

Nominal outside diameters,		Outside diameter deviations, $\Delta D_{mp}$						
D (r	nm)	P5, P	4, P2	PI	PD5		PD4, PD2	
over	include	high	low	high	low	high	low	
18	30	0	-	0	-	0	-	
30	50	0	-11	0	-7	0	-6	
50	80	0	-13	0	-9	0	-7	
80	120	0	-15	0	-10	0	-8	
120	150	0	-18	0	-11	0	-9	
150	180	0	-25	0	-13	0	-10	
180	250	0	-30	0	-15	0	-11	
250	315	0	-35	0	-18	0	-13	
315	400	0	-40	0	-20	0	-	
400	500	0	-45	0	-23	0	-	

Notes: 1. " $D_{mp}$ " means the average of maximum and minimum value of outside diameter.

- 2. HIWIN CRBA CRBB have accuracy grades of P5, P4, P2, PD5. If you need higher accuracy, please contact HIWIN.
- 3. HIWIN CRBC has accuracy grades of P4, P2, PD4, PD2.
- 4. HIWIN CRBD has accuracy grades of P5, P4. If you need higher accuracy, please contact HIWIN.
- 5. HIWIN CRBE has accuracy grades of P4, P2. If you need higher accuracy, please contact HIWIN.

Table 3 Width accuracy Unit : µm

		1	Width deviations of ir	nner (or outer) ring, .	$\Delta B_S$ , $\Delta C_S$	
		CRBA inner ring,	CRBD inner ring			
	e diameters, nm)	CRBB o	uter ring	CRBA outer ring, CRBD outer ring		
u (i		CRBC inner ring,	CRBC outer ring	CDDD:		
		CRBE inner ring, CRBE outer ring		CKB	B inner ring	
over	include	high	low	high	low	
18	30	0	-75	0	-100	
30	50	0	-75	0	-100	
50	80	0	-75	0	-100	
80	120	0	-75	0	-100	
120	150	0	-100	0	-120	
150	180	0	-100	0	-120	
180	250	0	-100	0	-120	
250	315	0	-120	0	-150	
315	400	0	-150	0	-200	

Note: 1.  $\Delta$ Bs and  $\Delta$ Cs are the width variation of inner ring and outer ring's measured width against the nomenclature width of inner ring and outer ring.

Table 4 Rotational accuracy for the inner ring of CRBA and CRBC

Unit : µm

Radial runout of inner ring, K <sub>ia</sub>				Inner ring face runout with raceway, ${\sf S}_{\sf ia}$			
	e diameters, nm)	PD5	PD4	PD2	PD5	PD4	PD2
u (i	,	P5	P4	P2	P5	P4	P2
over	include	max	max	max	max	max	max
18	30	4	3	3	4	3	3
30	50	5	4	3	5	4	3
50	80	5	4	3	5	4	3
80	120	6	5	3	6	5	3
120	150	8	6	3	8	6	3
150	180	8	6	5	8	6	5
180	250	10	8	5	10	8	5
250	315	13	10	7	13	10	7
315	400	15	12	8	15	12	8

Notes: 1. Radial runout of inner ring (Kia) and inner ring face runout with raceway (S<sub>ia</sub>) are not used on the CRBB type.

- 2. HIWIN CRBA has accuracy grades of P5, P4, P2, PD5. If you need higher accuracy, please contact HIWIN.
- 3. HIWIN CRBC has accuracy grades of P4, P2, PD4, PD2.

Table 5 Rotational accuracy for the outer ring of CRBB and CRBC

Unit: µm

		Radial	Radial runout of outer ring, K <sub>ea</sub>			Outer ring face runout with raceway, S <sub>ea</sub>			
Nominal outsi D (r	ide diameters,	PD5	PD4	PD2	PD5	PD4	PD2		
) U	,	P5	P4	P2	P5	P4	P2		
over	include	max	max	max	max	max	max		
18	30	-	-	-	-	-	-		
30	50	7	5	3	7	5	3		
50	80	8	5	4	8	5	4		
80	120	10	6	5	10	6	5		
120	150	11	7	5	11	7	5		
150	180	13	8	5	13	8	5		
180	250	15	10	7	15	10	7		
250	315	18	11	7	18	11	7		
315	400	20	13	8	20	13	8		
400	500	23	15	-	23	15	-		

Notes: 1. Radial runout of outer ring ( $K_{ea}$ ) and outer ring face runout with raceway ( $S_{ea}$ ) are not applicable on the CRBA type.

- 2. HIWIN CRBB has accuracy grades of P5, P4, P2, PD5. If you need higher accuracy, please contact HIWIN.
- 3. HIWIN CRBC has accuracy grades of P4, P2, PD4, PD2.

Table 6 Rotational accuracy for the inner ring and outer ring of CRBD

Unit : µm

		t of inner ring, ( <sub>ia</sub>	Inner ring face runout with raceway, S <sub>ia</sub>		Radial runout of outer ring, $K_{\text{ea}}$		Outer ring face runout with raceway, $S_{\rm ea}$	
Bearing No.	P5	P4	P5	P4	P5	P4	P5	P4
	max	max	max	max	max	max	max	max
CRBD 02012	4	3	4	3	6	4	7	4
CRBD 03515	5	4	5	4	7	5	7	5
CRBD 05515	5	4	5	4	8	5	8	5
CRBD 08022	5	4	5	4	8	5	8	5
CRBD 09025	6	5	6	5	10	6	10	6
CRBD 11528	6	5	6	5	10	6	10	6
CRBD 16035	8	6	8	6	13	8	13	8

Table 7 Rotational accuracy for inner ring and outer ring of CRBE

 $Unit: \mu m$ 

D : N		t of inner ring,	Inner ring face runout with raceway, S <sub>ia</sub>		Radial runout of outer ring, $K_{\mbox{\tiny ea}}$		Outer ring face runout with raceway, S <sub>ea</sub>	
Bearing No.	P2	P4	P2	P4	P2	P4	P2	P4
	max	max	max	max	max	max	max	max
CRBE 02012	3	3	3	3	5	4	5	4
CRBE 03515	4	3	4	3	6	5	6	5
CRBE 05515	4	3	4	3	6	5	6	5
CRBE 08022	4	3	4	3	8	5	8	5
CRBE 09025	5	3	5	3	10	7	10	7
CRBE 11528	5	3	5	3	10	7	10	7
CRBE 16035	6	5	6	5	11	7	11	7
CRBE 21040	8	5	8	5	13	8	13	8

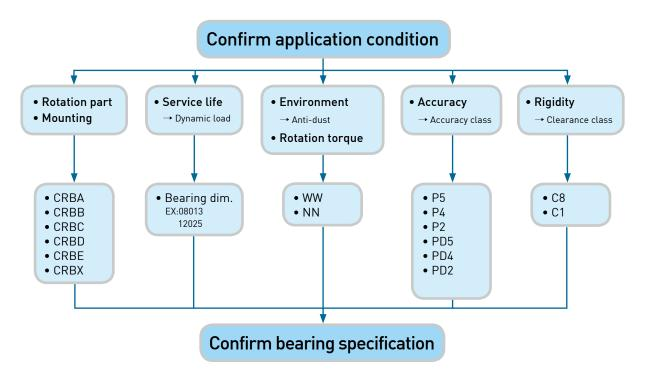
Table 8 Internal clearance

Unit : µm

Nominal bearing bore diameters, D <sub>pw</sub>		Clearances				
	(mm)		C8		:1	
over	include	min	max	min	max	
30	50	-8	0	2	15	
50	80	-10	0	2	20	
80	120	-10	0	2	20	
120	140	-10	0	2	20	
140	160	-10	0	2	20	
160	180	-10	0	2	20	
180	200	-10	0	2	20	
200	225	-10	0	2	20	
225	250	-10	0	2	20	
250	280	-15	0	2	25	
280	315	-15	0	2	25	
315	355	-15	0	2	25	
355	400	-15	0	2	25	
400	450	-20	0	2	25	

### **Selecting a Crossed Roller Bearing**

The general selection for a Crossed Roller Bearing is shown below:



## Dynamic Equivalent Load, P

When the acting load is radial load, axial load and torque, all loads can be combined to a single load acting on the center of bearing. It is called the dynamic equivalent load, and is represented by equation (1):

$$P = X \left( F_r + \frac{2M}{D_{pw}} \right) + Y F_a$$
 (1)  
where, X = 1, Y = 0.45 for  $\frac{F_a}{F_r + 2M/D_{pw}} \le 1.5$   

$$X = 0.67, Y = 0.67 \text{ for } \frac{F_a}{F_r + 2M/D_{pw}} > 1.5$$

In equation (1), P is the dynamic equivalent load; Fr is the radial load; Fa is the axial load; the unit of P,  $F_r$  and  $F_a$  is Newton (N) or kilogram force (kgf); M is the torque in  $N \cdot mm$  or kgf  $\cdot mm$ ; M and M are the radial and axial load coefficients; the pitch circle diameter,  $D_{PW}$  = (inside diameter of bearing, M + outside diameter of bearing, M)/2, and the unit is M.

## Basic Life Rating, L

The basic life rating means 90% of bearings will not fail after operating for a certain revolution under the same operating condition. Equation (2) can be used to calculate the basic life rating under a constant load and a constant revolution:

$$L = \left(\frac{C}{Fw*P}\right)^{10/3}$$
 (2)

#### Load factor:

Load condition	Fw
No impact / vibration	1 ~ 1.2
Normal	1.2 ~ 1.5
With impact & vibration	1.5 ~ 3

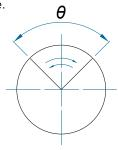
In equation (2), L is the basic life rating of the bearing in  $10^6$  revolutions; P is the dynamic equivalent load; C is the basic dynamic load rating; and the unit of P and C should be the same in either Newton (N) or kilogram force (kgf).

In a reciprocating oscillation application, formula (3) is the calculation of the service life.  $\theta$  is the angle of the oscillating, Loc is the cycle times of the oscillating.

$$Loc = \frac{180^{\circ}}{\theta} * L \qquad [3]$$

Loc: Service life of oscillating (x106)

\* If  $\theta$  is small, it could lead to fretting corrosion, please consult with HIWIN, because the rollers & roller track will be damaged easily.



## Static Equivalent Load, Po

When the bearing experiences a radial load, axial load and torque, the permanent deformation will take place at the contact location of the roller and the track. This load is referred to as the static equivalent load, which can be calculated using equation (4):

#### Static Permissible Moment

If the bearing is only under moment, the maximun moment is  $M_0$ , please refer to formula (5).

$$M_0 = C_0 \times \frac{D_{PW}}{2}$$
 (5)

#### Static Permissible Axial Load

The formula (6) is the calculation of the bearing maximun axial load.

In formula (4),  $P_0$  is static equivalent load;  $F_r$  is radial laad;  $F_a$  is axial load. In Formula (6),  $F_{a0}$  is static permissible axial load. In formula (5)  $M_0$  is static permissible moment.  $P_0$ ,  $F_r$ ,  $F_a$  and  $F_{a0}$  have the same unit which can be N or kgf; M and  $M_0$  are moment, unit are N-mm or kgf-mm, but should follow the unit of  $P_0$ ,  $F_r$ ,  $F_a$  and  $F_{a0}$ . Pitch diameter  $P_{a0}$  = (inner diameter d+ outter diameter D)/2, unit is mm.

## Safety Factor, fs

The safety factor  $(f_s)$  is determined by the basic static load rating  $(C_0)$  and the static equivalent load  $(P_0)$ , as shown in equation (7). The suggested safety factor based on the bearings operation condition is shown in Table 9:

$$\mathsf{F}_{\mathsf{s}} = \left( \frac{\mathsf{C}_{\mathsf{0}}}{\mathsf{P}_{\mathsf{0}}} \right) \dots \tag{7}$$

Where  $C_0$  and  $P_0$  are the basic static load rating and the static equivalent load, and the unit should be the same in either N or kgf.

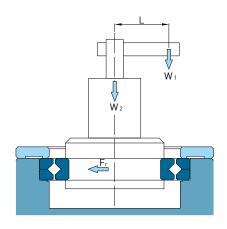
Table 9 Operation condition and the suggested safety factor

Operation condition	Safety factor (f <sub>s</sub> )
Standard operation	≧ 1.5
Bearing with vibrating load	≧ 2
High rotation and high accuracy	≧ 3

# Example Calculation of the Basic Life Rating and the Safety Factor

Bearing: CRBA 15025 WW

Inside diameter d = 150 mm	$W_1 = 800 \text{ N}$
Outside diameter D = 210 mm	W <sub>2</sub> = 2200 N
Pitch circle diameter, D <sub>PW</sub>	, = 180 mm
Basic dynamic load rating $C = 73100 \text{ N}$	F <sub>r</sub> = 3000 N
Basic static load rating C0 = 131900 N	L = 800 mm



Calculation:

Radial load:  $F_r = 3000 \text{ N}$ 

Axial load:  $F_a = W_1 + W_2 = 800 + 2200 = 3000 \text{ N}$ 

Torque:  $M = W_1 \times L = 800 \times 800 = 640000 \text{ N} \cdot \text{mm}$ 

Pitch circle diameter:  $D_{PW} = (d + D)/2 = (150 + 210)/2 = 180 \text{ mm}$ 

$$\frac{F_a}{F_r + 2M/D_{pw}} = \frac{3000}{3000 + 2 \times 640000 / 180} \approx 0.297 < 1.5$$

Radial load coefficient, X = 1, axial load coefficient, Y = 0.45

Dynamic equivalent load:

$$P=X\left(F_r + \frac{2M}{D_{nw}}\right) + YF_a = 1x\left(3000 + \frac{2 \times 640000}{180}\right) + 0.45 \times 3000 \cong 11461 \text{ N}$$

Static equivalent load:

$$P_0 = F_r + \frac{2M}{D_{pw}} + 0.44 \quad F_a = 3000 + \frac{2 \times 640000}{180} + 0.44 \times 3000 \cong 11431 \text{ N}$$

Basic life rating: 
$$L = \left(\frac{C}{P}\right)^{\frac{10}{3}} = \left(\frac{73100}{11461}\right)^{\frac{10}{3}} \cong 481[x10^6 \text{ rev.}]$$

Safety factor: 
$$f_s = \left(\frac{C_0}{P_0}\right) = \frac{131900}{11431} \cong 11.5$$

Notes: 1. If the axial load  $(F_a)$ , the radial load  $(F_r)$  and the torque (M) are applied on the bearing, no direction should be considered for these three loads because they are all positive values.

2. 1 N = 0.102 kgf = 0.2248 lbs; 1 mm = 0.03937 inch.

#### Recommended Fit

Table 10 Suggested tolerance of shaft and bearing housing

Clearance	Load	condition	Suggested fit						
type	Loau	Condition	Shaft	Bearing housing					
	Rotation load of	Common load	h5	H6					
C8	inner ring	High vibrating load	(0~5 µm of interference fit)	(0~10 μm of interference fit)					
L8	Rotation load of	Common load	g5	JS6 or J6					
	outer ring	High vibrating load	(0~10 µm of interference fit)	(0~5 μm of interference fit)					
	Rotation load of	Common load	js5 or j5	Н6					
C1	inner ring	High vibrating load	k5	JS6 or J6					
CI	Rotation load of	Common load	g5	JS6 or J6					
	outer ring	High vibrating load	h5	K6					

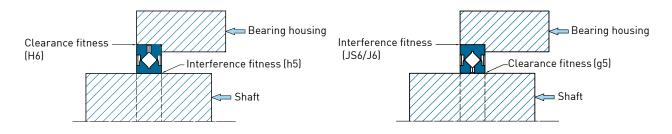
Note: 1. When the bearing has a higher preload, the fitting way in parentheses should be used.

#### Example 1:

The axial clearance class is C8, the inner ring is rotated (outer ring is not rotated), the split outer ring type (CRBA) is suggested.

#### Example 2:

The axial clearance class is C8, the outer ring is rotated (inner ring is not rotated), the split outer ring type (CRBB) is suggested.



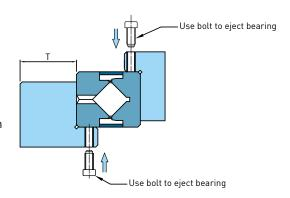
# How to Fix the Bearing and the Design of the Bracket and Mounting Disc

The bracket and the mounting disc are parts for supporting and clamping the bearing. The Crossed Roller Bearing has a thin wall, so it is necessary to consider the rigidity of both the bracket and the mounting disc. When the split type of bearing is used, and the rigidity of both the bracket and the mounting disc is insufficient, the bearing will be deformed due to uneven pressure of the inner ring and outer ring, resulting in reduced performance and stability. In order to prevent this occurrence, the bracket and mounting disc should be designed as follows:

Housing: The wall thickness of the bracket, T, can be calculated by equation (8):

In equation (8),  $\bf D$  is the outside diameter of the outer ring;  $\bf d$  is the inside diameter of the inner ring. Steel is the material used for the bracket in this equation. If aluminum or aluminum alloy is used, it should be adjusted in accordance with the property of that material.

In addition, screw holes can be added into the bracket. So, when the bearing needs to be removed, the bolts can be used to eject the bearing from the bracket without damaging the bearing. As for the dimension of the Mounting disc(Da, da), please refer to the relevant dimension shown in the bearing specification.



Mounting disc: The wall thickness (E) and the clearance (S) of the mounting disc can be calculated by equation (9).

E = B x 
$$0.5 \sim$$
 B x  $1.2$   
H = B  $_{-0.1}^{+0}$  (9)  
S = 0.5mm

Refer to Table 11 for the number of bolts used for the outer ring mounting disc. If the inner ring mounting disc is used, the inside diameter of the bearings inner ring can be substituted into Table 11 for calculating the number of bolts. If a steel with a medium hardness is used for the bracket or the mounting disc, the torque value shown in Table 12 can be used for tightening the bolts. Additionally, the dimensional tolerance of the parts should be considered while installing the mounting disc in order to make the mounting disc and the inner and outer ring combined closely.

For high accuracy demand, mounting disc are designed with a section difference which can be used to adjust the tightening force by grinding the section surface.

Mounting disc made of steel are suggested to design with a 0.02~0.05mm section difference, furthermore, mounting disc with larger axle diameter or load should have larger section difference to provide sufficient lock rigidity.

Table 11 Bolt number and bolt dimension

O. D. of outer ring, D (mm)	Bolt number	Bolt specification
100 below	8 (Included) more	M3~M5
100~200	12 (Included) more	M4~M8
200~500	16 (Included) more	M5~M12
500 above	24 (Included) more	M6 above

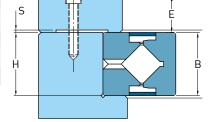


Table 12 Torque value of bolt

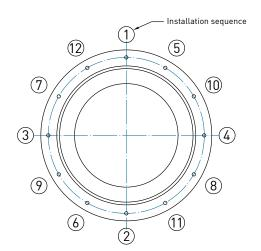
Bolt specification	Torque value (N-m)	Bolt specification	Torque value (N-m)
M3	2	M10	70
M4	4	M12	120
M5	9	M16	200
M6	14	M20	390
M8	30	M22	530

### **Installation Steps**

- Inspect the parts before installing: Clean bearing bracket, main axle or other parts to remove dirt or grease.
- 2. Place the bearing into the bearing bracket and main axle: To match the design clearance, keep the bearing horizontal and insert the bearing into the bearing bracket or axle. If it is hard to install, use a rubber hammer to slightly hit evenly around the peripheral of the bearing in axial direction. So that the bearing can be inserted into the bearing bracket or axle easily. Pay close attention to the hitting force as the bearing could be damaged if the force is too large. Afterwards, the matching status of bearing and datum alignment can be examined by checking if there is noise detected due to misalignment. For an interference fit, use heating or cooling to expand or

shrink the parts for ease of installation. Be sure the bearing temperature does not exceed 80°C. If the split inner or outer ring is acentric, please loosen the bolts slightly and rotate the monolithic ring to adjust the concentricity of split ring, so that the bearing can be fit in the bracket.

3. Install the mounting disc: Place the mounting disc onto the bearing and align the screw holes. Screw all the bolts in the holes first and follow the order as shown in above diagram when tightening bolts in diagonally opposite sequence. Do not tighten bolts at once.



#### Other Information

#### Lubrication

- 1. There is #2 Lithium/Calcium soap grease lubricant in all Crossed Roller Bearings. Delivered bearings can be used immediately as directed. If there is insufficient lubrication, the frictional resistance will increase and the service life will be reduced. The lubricant should be supplemented for the open bearing periodically, approximately every 1 ~ 6 months. The lubricating frequency depends on the application condition. The lubricant should be distributed evenly inside the bearing.
- 2. Avoid cross-mixing lubricants.
- 3. If the bearing is used in high vibration, clean room, vacuum, high or low temperature applications, a specific lubricant should be used, please contact HIWIN.

#### Allowable RPM

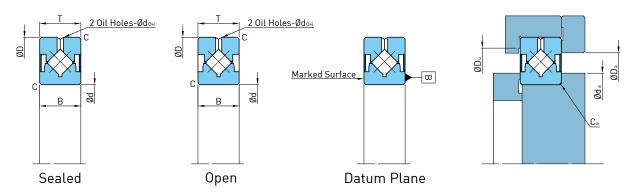
The allowable DN value of the Crossed Roller Bearing is 60000 mm•rpm. If the CRBB 05013 WW C8 P5 bearing is used, it has a roller PCD of 65 mm. So, the allowable rpm is about 60000/65 = 923 rpm.

#### Cautions

- 1. The normal operating temperature of the bearing is 10  $\sim$  80  $^{\circ}$ C . If it is over this temperature range, please contact HIWIN.
- 2. If a foreign substance enters inside the bearing structure, the rotation route of the roller may be damaged, or the bearing may fail.
- 3. If a foreign substance enters inside the bearing structure, please clean it then refill the lubricant.
- 4. Please do not remove or apply force to the bolt and nut of the split bearing.

## **CRBA Product Specification**

• Split outer ring type (CRBA), the bore diameter is 20~400 mm, sealed and open type.



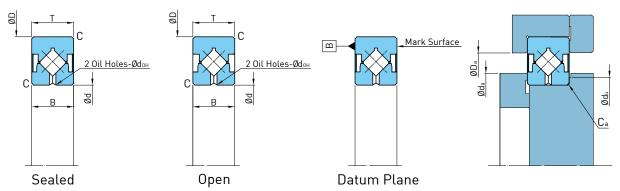
Comment   Color   Co	Dir	nensions (m	ım)			Basic loa (k	d Ratings N)	Mounting dimensions (mm)			nm)
25 41 8 CRBA 02508 1.5 4.5 4.8 27.9 35.8 37 0 330 55 10 CRBA 03010 1.5 8.2 9.2 35 46.8 47.5 0 35 46.8 47.5 0 40 51.8 52.5 0 10 CRBA 03510 1.5 8.5 10 40 51.8 52.5 0 40 40 65 10 CRBA 04010 1.5 9.3 11.6 45 56.8 57.5 0 45 70 10 CRBA 04510 1.5 9.3 11.6 45 56.8 57.5 0 45 70 10 CRBA 04510 1.5 9.6 12.5 50 61.8 62.5 0 60 90 13 CRBA 05013 2 18.9 23.4 57.2 72 74.2 0 60 90 13 CRBA 05013 2 20.3 27 67 82 84.2 0 70 100 13 CRBA 05013 2 21.7 30.6 77 92 94.2 0 80 110 13 CRBA 08013 2 22.8 34.2 87 102 104.2 0 80 110 13 CRBA 08013 2 22.8 34.2 87 102 104.2 0 90 130 16 CRBA 08016 2.5 30.2 44.8 92 109 111.2 0 90 130 16 CRBA 09016 2.5 30.8 47.4 104 120 121.2 90 130 16 CRBA 09016 2.5 39.7 60.2 104 120 126.8 100 140 16 CRBA 10016 2.5 32.5 52.3 112 129 131.2 100 140 16 CRBA 10016 2.5 32.5 52.3 112 129 131.2 110 150 20 CRBA 10020 2.5 40.4 63.6 117 132 137.8 110 160 20 CRBA 1100 2.5 42.7 70.2 126 143 147.8 120 150 16 CRBA 12016 2.5 28.1 50.3 126 143 147.8 120 150 16 CRBA 12016 2.5 28.1 50.3 126 143 147.8 120 150 16 CRBA 12020 2.5 44.9 76.9 136 153 157.8 1 120 180 25 CRBA 12020 2.5 66.3 109 138 158 166 1 130 190 25 CRBA 13025 2.5 67.8 114.8 148 168 176 150 200 25 CRBA 13025 2.5 67.8 114.8 148 168 176 150 200 25 CRBA 15025 2.5 67.8 114.8 148 168 176 150 230 30 CRBA 15025 2.5 67.8 114.8 148 168 176 150 230 30 CRBA 15025 2.5 57.4 114.3 131.9 168 188 196 1 150 230 30 CRBA 15025 2.5 54.5 113.6 233 223 228 180 240 25 CRBA 15025 2.5 54.5 113.6 233 223 228 220 280 25 CRBA 20035 3 155.9 27.4 238 258 272 220 280 25 CRBA 20035 3 155.9 27.4 238 258 272 220 280 25 CRBA 20035 3 155.9 27.4 238 258 272 220 280 25 CRBA 20035 3 155.9 27.4 238 258 272 220 280 25 CRBA 20035 2.5 60.3 183.5 237 259 266 220 220 220 220 220 220 220 220 220	diameter	diameter		Bearing No.	Oil holes, d <sub>oH</sub> (mm)	,		$d_a$	$D_{a}$	Du	C <sub>a</sub> (max)
30 55 10 CRBA 03010 1.5 8.2 9.2 35 46.8 47.5 0 35 60 10 CRBA 03510 1.5 8.5 10 40 51.8 52.5 0 40 65 10 CRBA 04010 1.5 9.3 11.6 45 56.8 57.5 0 45 70 10 CRBA 04510 1.5 9.3 11.6 45 56.8 57.5 0 50 80 13 CRBA 05013 2 18.9 23.4 57.2 72 74.2 0 60 90 13 CRBA 06013 2 20.3 27 67 82 84.2 0 70 100 13 CRBA 07013 2 21.7 30.6 77 92 94.2 0 80 110 13 CRBA 08013 2 22.8 34.2 87 102 104.2 0 80 110 13 CRBA 08013 2 22.8 34.2 87 102 104.2 0 80 120 16 CRBA 08016 2.5 30.2 44.8 92 109 111.2 0 90 130 16 CRBA 09016 2.5 30.8 47.4 104 120 121.2 100 140 16 CRBA 09012 2.5 39.7 60.2 104 120 126.8 100 140 16 CRBA 10016 2.5 32.5 52.3 112 129 131.2 110 150 16 CRBA 1002 2.5 42.7 70.2 126 143 147.8 120 150 16 CRBA 12016 2.5 28.1 50.3 126 143 147.8 120 170 20 CRBA 12020 2.5 44.9 76.9 136 153 157.8 1 120 180 25 CRBA 12025 2.5 67.8 114.8 148 168 176 1 150 210 25 CRBA 13025 2.5 74.5 137.7 181 198 211.5 1 150 230 30 CRBA 15025 2.5 74.5 137.7 181 198 211.5 1 150 230 20 CRBA 15025 2.5 74.5 137.7 181 198 211.5 1 150 230 30 CRBA 15025 2.5 52.3 113.9 168 188 196 1 150 230 230 30 CRBA 15025 2.5 52.3 114.8 148 168 176 1 150 230 230 30 CRBA 15025 2.5 52.3 113.9 168 188 196 1 150 230 30 CRBA 15025 2.5 52.3 113.9 168 188 196 1 1 170 220 20 CRBA 15025 2.5 52.3 113.9 168 188 196 1 1 1 1 1 1 1 1 1 1 1 1 1 1 1 1 1 1	20	36	8	CRBA 02008	1.5	4.1	4	22.9	30.8	32	0.6
35 60 10 CRBA 03510 1.5 8.5 10 40 51.8 52.5 0 40 65 10 CRBA 04010 1.5 9.3 11.6 45 56.8 57.5 0 45 70 10 CRBA 04510 1.5 9.6 12.5 50 61.8 62.5 0 50 80 13 CRBA 05013 2 18.9 23.4 57.2 72 74.2 0 60 90 13 CRBA 06013 2 20.3 27 67 82 84.2 0 70 100 13 CRBA 06013 2 21.7 30.6 77 92 94.2 0 80 110 13 CRBA 07013 2 21.7 30.6 77 92 94.2 0 80 110 13 CRBA 08013 2 22.8 34.2 87 102 104.2 0 80 120 16 CRBA 08016 2.5 30.2 44.8 92 109 111.2 0 90 130 16 CRBA 09016 2.5 30.8 47.4 104 120 121.2 0 90 140 20 CRBA 09020 2.5 39.7 60.2 104 120 126.8 100 140 16 CRBA 10016 2.5 32.5 52.3 112 129 131.2 129 131.2 100 150 20 CRBA 10020 2.5 40.4 63.6 117 132 137.8 110 160 20 CRBA 10020 2.5 42.7 70.2 126 143 147.8 120 150 16 CRBA 12016 2.5 28.1 50.3 126 143 147.8 120 170 20 CRBA 12020 2.5 44.9 76.9 136 153 157.8 1 120 180 25 CRBA 12025 2.5 66.3 109 138 158 166 1 130 190 25 CRBA 13025 2.5 67.8 114.8 148 148 168 176 1 150 230 30 CRBA 15025 2.5 69.5 120.6 161 178 186 1 150 230 30 CRBA 15025 2.5 52.3 103.6 183 203 207.8 1 180 240 25 CRBA 15025 2.5 52.3 103.6 183 203 207.8 1 180 240 25 CRBA 15025 2.5 55.3 103.6 183 203 207.8 1 180 240 25 CRBA 15025 2.5 55.3 103.6 183 203 207.8 1 180 240 25 CRBA 15025 2.5 55.3 103.6 183 203 207.8 1 180 240 25 CRBA 15025 2.5 55.5 131.1 198 218 226 1 170 20 CRBA 15025 2.5 55.3 103.6 183 203 207.8 1 180 240 25 CRBA 15025 2.5 55.5 52.3 103.6 183 203 207.8 1 180 240 25 CRBA 15025 2.5 55.5 52.3 103.6 183 203 207.8 1 180 240 25 CRBA 15025 2.5 55.5 52.3 103.6 183 203 207.8 1 180 240 25 CRBA 15025 2.5 55.5 52.3 103.6 183 203 207.8 1 190 240 25 CRBA 15025 2.5 55.5 52.3 103.6 183 203 207.8 1 190 240 25 CRBA 15025 2.5 55.5 52.3 103.6 183 203 207.8 1 190 240 25 CRBA 15025 2.5 55.5 52.3 103.6 183 203 207.8 1 190 240 25 CRBA 15025 2.5 55.5 52.3 103.6 183 203 207.8 1 190 240 25 CRBA 15025 2.5 55.5 52.3 103.6 183 203 207.8 1 190 240 25 CRBA 15025 2.5 56.5 13.5 137.7 1 11 198 206 1 190 240 25 CRBA 15025 2.5 56.5 130.6 183 203 207.8 1 190 240 25 CRBA 15025 2.5 56.5 130.6 183 203 207.8 1 190 240 25 CRBA 15025 2.5 56.5 130.6 26.7 279 286 200 260	25	41	8	CRBA 02508	1.5	4.5	4.8	27.9	35.8	37	0.6
40 65 10 CRBA 04010 1.5 9.3 11.6 45 56.8 57.5 0 45 70 10 CRBA 04510 1.5 9.6 12.5 50 61.8 62.5 0 50 80 13 CRBA 05013 2 18.9 23.4 57.2 72 74.2 0 60 90 13 CRBA 06013 2 20.3 27 67 82 84.2 0 70 100 13 CRBA 06013 2 21.7 30.6 77 92 94.2 0 80 110 13 CRBA 08013 2 22.8 34.2 87 102 104.2 0 80 110 13 CRBA 08013 2 22.8 34.2 87 102 104.2 0 80 120 16 CRBA 08016 2.5 30.2 44.8 92 109 111.2 0 90 130 16 CRBA 09016 2.5 30.8 47.4 104 120 121.2 90 140 20 CRBA 09020 2.5 39.7 60.2 104 120 121.2 100 150 20 CRBA 10020 2.5 32.5 52.3 112 129 131.2 110 160 20 CRBA 11020 2.5 42.7 70.2 126 143 147.8 120 150 16 CRBA 12016 2.5 28.1 50.3 126 143 147.8 120 170 20 CRBA 12020 2.5 44.9 76.9 136 153 157.8 1 120 180 25 CRBA 12025 2.5 66.3 109 138 158 166 1 130 190 25 CRBA 13025 2.5 67.8 114.8 148 168 176 1 140 200 25 CRBA 15025 2.5 67.8 114.8 148 168 176 1 150 230 30 CRBA 15025 2.5 74.5 137.7 181 198 206 1 170 220 20 CRBA 15025 2.5 74.5 137.7 181 198 206 1 180 240 25 CRBA 15025 2.5 52.3 103.6 183 203 207.8 1 180 240 25 CRBA 15025 2.5 52.3 103.6 183 203 207.8 1 180 240 25 CRBA 15025 2.5 52.3 103.6 183 203 207.8 1 180 240 25 CRBA 15025 2.5 52.3 103.6 183 203 207.8 1 180 240 25 CRBA 15025 2.5 52.3 103.6 183 203 207.8 1 180 240 25 CRBA 15025 2.5 54.5 113.6 203 223 228 220 280 25 CRBA 20025 2.5 82.3 166.4 218 238 246 220 280 25 CRBA 20035 3 155.9 277.4 238 258 272 220 280 25 CRBA 20025 2.5 86.3 183.5 237 259 266 220 280 25 CRBA 20025 2.5 86.3 183.5 237 259 266 220 280 25 CRBA 20025 2.5 86.3 183.5 237 259 266 220 280 25 CRBA 20025 2.5 86.3 183.5 237 259 266 220 280 25 CRBA 20025 2.5 86.3 183.5 237 259 266 220 280 25 CRBA 20025 2.5 86.3 183.5 237 259 266 220 280 25 CRBA 20025 2.5 86.3 183.5 237 259 266 220 280 25 CRBA 20025 2.5 86.3 183.5 237 259 266 220 280 25 CRBA 20025 2.5 86.3 183.5 237 259 266 220 280 25 CRBA 20025 2.5 86.3 183.5 237 259 266 220 280 25 CRBA 20025 2.5 86.3 183.5 237 259 266 220 280 25 CRBA 20025 2.5 86.3 183.5 237 259 266 220 280 25 CRBA 20025 2.5 86.3 183.5 237 259 266 220 280 25 CRBA 20025 2.5 86.3 183.5 237 259 266 220 280 25 CRBA 20	30	55	10	CRBA 03010	1.5	8.2	9.2	35	46.8	47.5	0.6
45 70 10 CRBA 04510 1.5 9.6 12.5 50 61.8 62.5 0 50 80 13 CRBA 05013 2 18.9 23.4 57.2 72 74.2 0 60 90 13 CRBA 06013 2 20.3 27 67 82 84.2 0 70 100 13 CRBA 06013 2 21.7 30.6 77 92 94.2 0 80 110 13 CRBA 08013 2 22.8 34.2 87 102 104.2 0 80 120 16 CRBA 08016 2.5 30.2 44.8 92 109 111.2 0 90 130 16 CRBA 09016 2.5 30.8 47.4 104 120 121.2 90 140 20 CRBA 09020 2.5 39.7 60.2 104 120 126.8 100 140 16 CRBA 10016 2.5 32.5 52.3 112 129 131.2 100 150 20 CRBA 10020 2.5 40.4 63.6 117 132 137.8 110 160 20 CRBA 12020 2.5 42.7 70.2 126 143 147.8 120 150 16 CRBA 12016 2.5 28.1 50.3 126 143 144 120 120 120 120 120 120 120 150 16 CRBA 12016 2.5 28.1 50.3 126 143 144 120 120 120 120 120 120 150 16 CRBA 12016 2.5 28.1 50.3 126 143 144 144 120 150 150 20 CRBA 12020 2.5 44.9 76.9 136 153 157.8 1 120 180 25 CRBA 12025 2.5 66.3 109 138 158 166 1 130 190 25 CRBA 13025 2.5 67.8 114.8 148 168 176 1 140 200 25 CRBA 15025 2.5 73.1 131.9 168 188 196 1 150 210 25 CRBA 15030 3 114.3 187.3 181 198 211.5 1 150 230 30 CRBA 15030 3 114.3 187.3 181 198 211.5 1 150 240 25 CRBA 15025 2.5 74.5 137.7 181 198 206 1 170 220 20 CRBA 15025 2.5 74.5 137.7 181 198 206 1 170 220 20 CRBA 15030 3 114.3 187.3 181 198 211.5 1 160 240 25 CRBA 15025 2.5 74.5 137.7 181 198 206 1 170 220 20 CRBA 15025 2.5 74.5 137.7 181 198 211.5 1 160 240 25 CRBA 15025 2.5 74.5 137.7 181 198 206 1 170 220 20 CRBA 15025 2.5 52.3 103.6 183 203 207.8 1 180 240 25 CRBA 15025 2.5 54.5 113.6 203 223 228 200 260 25 CRBA 15025 2.5 54.5 113.6 203 223 228 200 260 25 CRBA 15025 2.5 54.5 113.6 203 223 228 200 260 25 CRBA 20035 3 155.9 277.4 238 258 272 220 280 25 CRBA 20025 2.5 82.3 166.4 218 238 246 220 220 280 25 CRBA 20025 2.5 82.3 166.4 267 289 296 25 CRBA 25025 2.5 91.6 20.6 257 279 286 220 280 25 CRBA 25025 2.5 91.6 20.6 257 279 286 25 25 25 25 25 25 25 25 25 25 25 25 25	35	60	10	CRBA 03510	1.5	8.5	10	40	51.8	52.5	0.6
50         80         13         CRBA 05013         2         18.9         23.4         57.2         72         74.2         0           60         90         13         CRBA 06013         2         20.3         27         67         82         84.2         0           70         100         13         CRBA 07013         2         21.7         30.6         77         92         94.2         0           80         110         13         CRBA 08013         2         22.8         34.2         87         102         104.2         0           80         120         16         CRBA 08016         2.5         30.2         44.8         92         109         111.2         0           90         130         16         CRBA 09016         2.5         30.8         47.4         104         120         121.2           90         140         20         CRBA 10016         2.5         32.5         52.3         112         129         131.2           100         150         20         CRBA 10020         2.5         42.7         70.2         126         143         147.8           110         160         22	40	65	10	CRBA 04010	1.5	9.3	11.6	45	56.8	57.5	0.6
60 90 13 CRBA 06013 2 20.3 27 67 82 84.2 0 70 100 13 CRBA 07013 2 21.7 30.6 77 92 94.2 0 80 110 13 CRBA 08013 2 22.8 34.2 87 102 104.2 0 80 120 16 CRBA 08016 2.5 30.2 44.8 92 109 111.2 0 90 130 16 CRBA 09016 2.5 30.8 47.4 104 120 121.2 10 90 140 20 CRBA 09020 2.5 39.7 60.2 104 120 121.2 100 140 16 CRBA 10016 2.5 32.5 52.3 112 129 131.2 100 150 20 CRBA 10020 2.5 40.4 63.6 117 132 137.8 110 140 20 CRBA 11020 2.5 42.7 70.2 126 143 147.8 120 150 16 CRBA 12016 2.5 28.1 50.3 126 143 144 120 120 120 120 120 120 150 16 CRBA 12016 2.5 28.1 50.3 126 143 144 120 120 120 120 150 16 CRBA 12020 2.5 44.9 76.9 136 153 157.8 1 120 150 16 CRBA 12025 2.5 66.3 109 138 158 166 1 130 190 25 CRBA 13025 2.5 66.3 109 138 158 166 1 130 190 25 CRBA 14025 2.5 66.3 109 138 158 166 1 130 190 25 CRBA 15025 2.5 67.8 114.8 148 168 176 1 140 200 25 CRBA 15025 2.5 67.3 1 131.9 168 188 196 1 150 210 25 CRBA 15025 2.5 67.3 1 131.9 168 188 196 1 150 230 30 CRBA 15030 3 114.3 187.3 181 198 211.5 1 160 220 25 CRBA 16025 2.5 73.1 131.9 168 188 196 1 170 220 20 CRBA 15020 2.5 52.3 103.6 183 203 207.8 1 170 220 20 CRBA 17020 2.5 52.3 103.6 183 203 207.8 1 190 240 25 CRBA 18025 2.5 54.5 113.6 203 223 228 220 260 260 25 CRBA 18025 2.5 54.5 113.6 203 223 228 220 260 260 25 CRBA 18025 2.5 54.5 113.6 203 223 228 220 260 260 25 CRBA 20025 2.5 82.3 166.4 218 238 246 220 295 3 CRBA 20035 3 155.9 277.4 238 258 272 220 280 25 CRBA 20035 3 155.9 277.4 238 258 272 220 280 25 CRBA 20035 3 155.9 277.4 238 258 272 220 280 25 CRBA 20025 2.5 86.3 183.5 237 259 266 220 280 25 CRBA 20025 2.5 90.5 20.6 257 279 286 220 280 25 CRBA 20025 2.5 90.5 20.6 257 279 286 220 280 25 CRBA 20025 2.5 90.5 20.6 257 279 286 220 280 25 CRBA 20025 2.5 90.5 20.6 257 279 286 220 280 25 CRBA 20025 2.5 90.5 20.6 257 279 286 220 280 25 CRBA 20025 2.5 90.5 20.6 257 279 286 220 280 25 CRBA 20025 2.5 90.5 20.6 257 279 286 220 280 25 CRBA 20025 2.5 90.5 20.6 257 279 286 220 280 25 CRBA 20025 2.5 90.5 20.6 257 279 286 220 280 25 CRBA 20025 2.5 90.5 20.6 257 279 286 220 280 25 CRBA 20025 2.5 90.5 20.6	45	70	10	CRBA 04510	1.5	9.6	12.5	50	61.8	62.5	0.6
70         100         13         CRBA 07013         2         21.7         30.6         77         92         94.2         0           80         110         13         CRBA 08013         2         22.8         34.2         87         102         104.2         0           80         120         16         CRBA 08016         2.5         30.2         44.8         92         109         111.2         0           90         130         16         CRBA 09020         2.5         30.8         47.4         104         120         121.2           90         140         20         CRBA 09020         2.5         39.7         60.2         104         120         126.8           100         140         16         CRBA 10016         2.5         32.5         52.3         112         129         131.2           100         150         20         CRBA 10020         2.5         40.4         63.6         117         132         137.8           110         160         20         CRBA 11020         2.5         42.7         70.2         126         143         147.8           120         150         16         CRBA 1	50	80	13	CRBA 05013	2	18.9	23.4	57.2	72	74.2	0.6
80	60	90	13	CRBA 06013	2	20.3	27	67	82	84.2	0.6
80	70	100	13	CRBA 07013	2	21.7	30.6	77	92	94.2	0.6
90 130 16 CRBA 09016 2.5 30.8 47.4 104 120 121.2 90 140 20 CRBA 09020 2.5 39.7 60.2 104 120 126.8 100 140 16 CRBA 10016 2.5 32.5 52.3 112 129 131.2 100 150 20 CRBA 10020 2.5 40.4 63.6 117 132 137.8 110 160 20 CRBA 11020 2.5 42.7 70.2 126 143 147.8 120 150 16 CRBA 12016 2.5 28.1 50.3 126 143 144 120 170 20 CRBA 12020 2.5 44.9 76.9 136 153 157.8 1 120 170 20 CRBA 12020 2.5 66.3 109 138 158 166 1 130 190 25 CRBA 13025 2.5 67.8 114.8 148 168 176 1 140 200 25 CRBA 14025 2.5 67.8 114.8 148 168 176 1 140 200 25 CRBA 14025 2.5 69.5 120.6 161 178 186 1 150 210 25 CRBA 15025 2.5 73.1 131.9 168 188 196 1 150 230 30 CRBA 15030 3 114.3 187.3 181 198 211.5 1 160 220 25 CRBA 16025 2.5 74.5 137.7 181 198 206 1 170 220 20 CRBA 16025 2.5 79.6 154.8 198 218 226 1 190 240 25 CRBA 18025 2.5 54.5 113.6 203 223 228 200 260 25 CRBA 20025 2.5 82.3 166.4 218 238 246 220 250 CRBA 20025 2.5 82.3 166.4 218 238 246 220 250 CRBA 20025 2.5 82.3 166.4 218 238 246 220 250 CRBA 20025 2.5 82.3 166.4 218 238 246 220 280 260 25 CRBA 20025 2.5 82.3 166.4 218 238 246 220 280 260 25 CRBA 20025 2.5 82.3 166.4 218 238 246 220 280 25 CRBA 20025 2.5 82.3 165.4 218 238 246 220 280 25 CRBA 20025 2.5 82.3 165.4 218 238 246 220 280 25 CRBA 20025 2.5 82.3 165.4 218 238 246 220 280 25 CRBA 20035 3 155.9 277.4 238 258 272 220 280 25 CRBA 20035 3 155.9 277.4 238 258 272 220 280 25 CRBA 20035 3 155.9 277.4 238 258 272 220 280 25 CRBA 20025 2.5 86.3 183.5 237 259 266 220 280 25 CRBA 20025 2.5 86.3 183.5 237 259 266 220 280 25 CRBA 20025 2.5 86.3 183.5 237 259 266 220 280 25 CRBA 20025 2.5 86.3 183.5 237 259 266 220 280 25 CRBA 20025 2.5 86.3 183.5 237 259 266 220 280 25 CRBA 20025 2.5 86.3 183.5 237 259 266 220 220 280 25 CRBA 20025 2.5 86.3 183.5 237 259 266 220 220 280 25 CRBA 20025 2.5 86.3 183.5 237 259 266 220 220 280 25 CRBA 20025 2.5 86.3 183.5 237 259 266 220 220 280 25 CRBA 22025 2.5 86.3 183.5 237 259 266 220 220 280 25 CRBA 22025 2.5 90.5 200.6 257 279 286 220 220 280 25 CRBA 22025 2.5 90.5 200.6 257 279 286 220 220 220 220 220 220 220 220 220 22	80	110	13	CRBA 08013	2	22.8	34.2	87	102	104.2	0.6
90	80	120	16	CRBA 08016	2.5	30.2	44.8	92	109	111.2	0.6
100         140         16         CRBA 10016         2.5         32.5         52.3         112         129         131.2           100         150         20         CRBA 10020         2.5         40.4         63.6         117         132         137.8           110         160         20         CRBA 11020         2.5         42.7         70.2         126         143         147.8           120         150         16         CRBA 12016         2.5         28.1         50.3         126         143         144           120         170         20         CRBA 12020         2.5         44.9         76.9         136         153         157.8         1           120         180         25         CRBA 12025         2.5         66.3         109         138         158         166         1           130         190         25         CRBA 13025         2.5         67.8         114.8         148         168         176         1           140         200         25         CRBA 14025         2.5         69.5         120.6         161         178         186         1           150         210	90	130	16	CRBA 09016	2.5	30.8	47.4	104	120	121.2	1
100         150         20         CRBA 10020         2.5         40.4         63.6         117         132         137.8           110         160         20         CRBA 11020         2.5         42.7         70.2         126         143         147.8           120         150         16         CRBA 12016         2.5         28.1         50.3         126         143         144           120         170         20         CRBA 12020         2.5         44.9         76.9         136         153         157.8         1           120         180         25         CRBA 12025         2.5         66.3         109         138         158         166         1           130         190         25         CRBA 13025         2.5         67.8         114.8         148         168         176         1           140         200         25         CRBA 14025         2.5         69.5         120.6         161         178         186         1           150         210         25         CRBA 15025         2.5         73.1         131.9         168         188         196         1           150         230	90	140	20	CRBA 09020	2.5	39.7	60.2	104	120	126.8	1
110       160       20       CRBA 11020       2.5       42.7       70.2       126       143       147.8         120       150       16       CRBA 12016       2.5       28.1       50.3       126       143       144         120       170       20       CRBA 12020       2.5       44.9       76.9       136       153       157.8       1         120       180       25       CRBA 12025       2.5       66.3       109       138       158       166       1         130       190       25       CRBA 13025       2.5       67.8       114.8       148       168       176       1         140       200       25       CRBA 14025       2.5       69.5       120.6       161       178       186       1         150       210       25       CRBA 15025       2.5       73.1       131.9       168       188       196       1         150       230       30       CRBA 15030       3       114.3       187.3       181       198       211.5       1         160       220       25       CRBA 16025       2.5       74.5       137.7       181       198	100	140	16	CRBA 10016	2.5	32.5	52.3	112	129	131.2	1
120       150       16       CRBA 12016       2.5       28.1       50.3       126       143       144         120       170       20       CRBA 12020       2.5       44.9       76.9       136       153       157.8       1         120       180       25       CRBA 12025       2.5       66.3       109       138       158       166       1         130       190       25       CRBA 13025       2.5       67.8       114.8       148       168       176       1         140       200       25       CRBA 14025       2.5       69.5       120.6       161       178       186       1         150       210       25       CRBA 15025       2.5       73.1       131.9       168       188       196       1         150       230       30       CRBA 15030       3       114.3       187.3       181       198       211.5       1         160       220       25       CRBA 16025       2.5       74.5       137.7       181       198       206       1         170       220       20       CRBA 17020       2.5       52.3       103.6       183	100	150	20	CRBA 10020	2.5	40.4	63.6	117	132	137.8	1
120       170       20       CRBA 12020       2.5       44.9       76.9       136       153       157.8       1         120       180       25       CRBA 12025       2.5       66.3       109       138       158       166       1         130       190       25       CRBA 13025       2.5       67.8       114.8       148       168       176       1         140       200       25       CRBA 14025       2.5       69.5       120.6       161       178       186       1         150       210       25       CRBA 15025       2.5       73.1       131.9       168       188       196       1         150       230       30       CRBA 15030       3       114.3       187.3       181       198       211.5       1         160       220       25       CRBA 16025       2.5       74.5       137.7       181       198       201.5       1         170       220       20       CRBA 17020       2.5       52.3       103.6       183       203       207.8       1         180       240       25       CRBA 18025       2.5       79.6       154.8	110	160	20	CRBA 11020	2.5	42.7	70.2	126	143	147.8	1
120       180       25       CRBA 12025       2.5       66.3       109       138       158       166       1         130       190       25       CRBA 13025       2.5       67.8       114.8       148       168       176       1         140       200       25       CRBA 14025       2.5       69.5       120.6       161       178       186       1         150       210       25       CRBA 15025       2.5       73.1       131.9       168       188       196       1         150       230       30       CRBA 15030       3       114.3       187.3       181       198       211.5       1         160       220       25       CRBA 16025       2.5       74.5       137.7       181       198       206       1         170       220       20       CRBA 17020       2.5       52.3       103.6       183       203       207.8       1         180       240       25       CRBA 18025       2.5       79.6       154.8       198       218       226       1         190       240       25       CRBA 20025       2.5       82.5       13.6	120	150	16	CRBA 12016	2.5	28.1	50.3	126	143	144	1
130       190       25       CRBA 13025       2.5       67.8       114.8       148       168       176       1         140       200       25       CRBA 14025       2.5       69.5       120.6       161       178       186       1         150       210       25       CRBA 15025       2.5       73.1       131.9       168       188       196       1         150       230       30       CRBA 15030       3       114.3       187.3       181       198       211.5       1         160       220       25       CRBA 16025       2.5       74.5       137.7       181       198       206       1         170       220       20       CRBA 17020       2.5       52.3       103.6       183       203       207.8       1         180       240       25       CRBA 18025       2.5       79.6       154.8       198       218       226       1         190       240       25       CRBA 19025       2.5       54.5       113.6       203       223       228         200       260       25       CRBA 20025       2.5       82.3       166.4       218 <td>120</td> <td>170</td> <td>20</td> <td>CRBA 12020</td> <td>2.5</td> <td>44.9</td> <td>76.9</td> <td>136</td> <td>153</td> <td>157.8</td> <td>1.5</td>	120	170	20	CRBA 12020	2.5	44.9	76.9	136	153	157.8	1.5
140       200       25       CRBA 14025       2.5       69.5       120.6       161       178       186       1         150       210       25       CRBA 15025       2.5       73.1       131.9       168       188       196       1         150       230       30       CRBA 15030       3       114.3       187.3       181       198       211.5       1         160       220       25       CRBA 16025       2.5       74.5       137.7       181       198       206       1         170       220       20       CRBA 17020       2.5       52.3       103.6       183       203       207.8       1         180       240       25       CRBA 18025       2.5       79.6       154.8       198       218       226       1         190       240       25       CRBA 19025       2.5       54.5       113.6       203       223       228         200       260       25       CRBA 20025       2.5       82.3       166.4       218       238       246       3         200       280       30       CRBA 20035       3       155.9       277.4       238	120	180	25	CRBA 12025	2.5	66.3	109	138	158	166	1.5
150       210       25       CRBA 15025       2.5       73.1       131.9       168       188       196       1         150       230       30       CRBA 15030       3       114.3       187.3       181       198       211.5       1         160       220       25       CRBA 16025       2.5       74.5       137.7       181       198       206       1         170       220       20       CRBA 17020       2.5       52.3       103.6       183       203       207.8       1         180       240       25       CRBA 18025       2.5       79.6       154.8       198       218       226       1         190       240       25       CRBA 19025       2.5       54.5       113.6       203       223       228       228         200       260       25       CRBA 20025       2.5       82.3       166.4       218       238       246       24         200       280       30       CRBA 20030       3       122.9       242       231       248       261.5       26         200       295       35       CRBA 20035       3       155.9       277.4 <td>130</td> <td>190</td> <td>25</td> <td>CRBA 13025</td> <td>2.5</td> <td>67.8</td> <td>114.8</td> <td>148</td> <td>168</td> <td>176</td> <td>1.5</td>	130	190	25	CRBA 13025	2.5	67.8	114.8	148	168	176	1.5
150       210       25       CRBA 15025       2.5       73.1       131.9       168       188       196       1         150       230       30       CRBA 15030       3       114.3       187.3       181       198       211.5       1         160       220       25       CRBA 16025       2.5       74.5       137.7       181       198       206       1         170       220       20       CRBA 17020       2.5       52.3       103.6       183       203       207.8       1         180       240       25       CRBA 18025       2.5       79.6       154.8       198       218       226       1         190       240       25       CRBA 19025       2.5       54.5       113.6       203       223       228       228         200       260       25       CRBA 20025       2.5       82.3       166.4       218       238       246       24         200       280       30       CRBA 20030       3       122.9       242       231       248       261.5       26         200       295       35       CRBA 20035       3       155.9       277.4 <td>140</td> <td>200</td> <td>25</td> <td>CRBA 14025</td> <td>2.5</td> <td>69.5</td> <td>120.6</td> <td>161</td> <td>178</td> <td>186</td> <td>1.5</td>	140	200	25	CRBA 14025	2.5	69.5	120.6	161	178	186	1.5
160     220     25     CRBA 16025     2.5     74.5     137.7     181     198     206     1       170     220     20     CRBA 17020     2.5     52.3     103.6     183     203     207.8     1       180     240     25     CRBA 18025     2.5     79.6     154.8     198     218     226     1       190     240     25     CRBA 19025     2.5     54.5     113.6     203     223     228       200     260     25     CRBA 20025     2.5     82.3     166.4     218     238     246       200     280     30     CRBA 20030     3     122.9     242     231     248     261.5     3       200     295     35     CRBA 20035     3     155.9     277.4     238     258     272     3       220     280     25     CRBA 22025     2.5     86.3     183.5     237     259     266     3       240     300     25     CRBA 24025     2.5     90.5     200.6     257     279     286     3       250     310     25     CRBA 25025     2.5     91.6     206.4     267     289     296 <td< td=""><td>150</td><td>210</td><td>25</td><td>CRBA 15025</td><td>2.5</td><td>73.1</td><td>131.9</td><td>168</td><td>188</td><td>196</td><td>1.5</td></td<>	150	210	25	CRBA 15025	2.5	73.1	131.9	168	188	196	1.5
170     220     20     CRBA 17020     2.5     52.3     103.6     183     203     207.8     1       180     240     25     CRBA 18025     2.5     79.6     154.8     198     218     226     1       190     240     25     CRBA 19025     2.5     54.5     113.6     203     223     228       200     260     25     CRBA 20025     2.5     82.3     166.4     218     238     246     2       200     280     30     CRBA 20030     3     122.9     242     231     248     261.5     3       200     295     35     CRBA 20035     3     155.9     277.4     238     258     272       220     280     25     CRBA 22025     2.5     86.3     183.5     237     259     266     3       240     300     25     CRBA 24025     2.5     90.5     200.6     257     279     286       250     310     25     CRBA 25025     2.5     91.6     206.4     267     289     296	150	230	30	CRBA 15030	3	114.3	187.3	181	198	211.5	1.5
180     240     25     CRBA 18025     2.5     79.6     154.8     198     218     226     1       190     240     25     CRBA 19025     2.5     54.5     113.6     203     223     228       200     260     25     CRBA 20025     2.5     82.3     166.4     218     238     246     2       200     280     30     CRBA 20030     3     122.9     242     231     248     261.5     3       200     295     35     CRBA 20035     3     155.9     277.4     238     258     272     3       220     280     25     CRBA 22025     2.5     86.3     183.5     237     259     266     3       240     300     25     CRBA 24025     2.5     90.5     200.6     257     279     286     3       250     310     25     CRBA 25025     2.5     91.6     206.4     267     289     296     3	160	220	25	CRBA 16025	2.5	74.5	137.7	181	198	206	1.5
190     240     25     CRBA 19025     2.5     54.5     113.6     203     223     228       200     260     25     CRBA 20025     2.5     82.3     166.4     218     238     246     33       200     280     30     CRBA 20030     3     122.9     242     231     248     261.5     33       200     295     35     CRBA 20035     3     155.9     277.4     238     258     272     33       220     280     25     CRBA 22025     2.5     86.3     183.5     237     259     266     33       240     300     25     CRBA 24025     2.5     90.5     200.6     257     279     286       250     310     25     CRBA 25025     2.5     91.6     206.4     267     289     296	170	220	20	CRBA 17020	2.5	52.3	103.6	183	203	207.8	1.5
200     260     25     CRBA 20025     2.5     82.3     166.4     218     238     246     24       200     280     30     CRBA 20030     3     122.9     242     231     248     261.5     24       200     295     35     CRBA 20035     3     155.9     277.4     238     258     272     27       220     280     25     CRBA 22025     2.5     86.3     183.5     237     259     266     26       240     300     25     CRBA 24025     2.5     90.5     200.6     257     279     286     22       250     310     25     CRBA 25025     2.5     91.6     206.4     267     289     296     22	180	240	25	CRBA 18025	2.5	79.6	154.8	198	218	226	1.5
200     280     30     CRBA 20030     3     122.9     242     231     248     261.5     3       200     295     35     CRBA 20035     3     155.9     277.4     238     258     272     3       220     280     25     CRBA 22025     2.5     86.3     183.5     237     259     266     3       240     300     25     CRBA 24025     2.5     90.5     200.6     257     279     286     3       250     310     25     CRBA 25025     2.5     91.6     206.4     267     289     296     3	190	240	25	CRBA 19025	2.5	54.5	113.6	203	223	228	1
200     295     35     CRBA 20035     3     155.9     277.4     238     258     272     3       220     280     25     CRBA 22025     2.5     86.3     183.5     237     259     266     3       240     300     25     CRBA 24025     2.5     90.5     200.6     257     279     286     3       250     310     25     CRBA 25025     2.5     91.6     206.4     267     289     296	200	260	25	CRBA 20025	2.5	82.3	166.4	218	238	246	2
220     280     25     CRBA 22025     2.5     86.3     183.5     237     259     266     3       240     300     25     CRBA 24025     2.5     90.5     200.6     257     279     286     3       250     310     25     CRBA 25025     2.5     91.6     206.4     267     289     296     3	200	280	30	CRBA 20030	3	122.9	242	231	248	261.5	2
240     300     25     CRBA 24025     2.5     90.5     200.6     257     279     286     2       250     310     25     CRBA 25025     2.5     91.6     206.4     267     289     296     2	200	295	35	CRBA 20035	3	155.9	277.4	238	258	272	2
250 310 25 CRBA 25025 2.5 91.6 206.4 267 289 296 2	220	280	25	CRBA 22025	2.5	86.3	183.5	237	259	266	2
	240	300	25	CRBA 24025	2.5	90.5	200.6	257	279	286	2
	250	310	25	CRBA 25025	2.5	91.6	206.4	267	289	296	2
250 330 30 CRBA 25030 3 142 286.2 280 299 311.5 2	250	330	30	CRBA 25030	3	142	286.2	280	299	311.5	2
			40	CRBA 25040	4						2
		360	25	CRBA 30025	2.5	100.6	246.5	317	339	346	2.5
300 395 35 CRBA 30035 3 191.6 407.8 337 359 372 2	300	395	35	CRBA 30035	3	191.6	407.8	337	359	372	2.5
	300	405	40	CRBA 30040	4		465.8	339	361	377.3	2.5
400 480 35 CRBA 40035 3 219.4 532.9 426 447 464.5 2	400	480	35	CRBA 40035	3	219.4	532.9	426	447	464.5	2.5

Notes: 1. The basic load ratings are based on ISO76 / ISO281.

- 2. For specific dimensional requirements, please contact HIWIN.
- 3. The inner ring datum plane B is for customer use, specification and product series number are marked on the surface.

## **CRBB Product Specification**

• Split inner ring type (CRBB), the bore diameter is 30~400 mm, sealed and open type.



Dir	nensions (m	nm)			Basic load		Moi	unting dim	ensions (n	nm)
Inner diameter (d)	Outer diameter (D)	Width (B, T)	Bearing No.	Oil holes, d <sub>OH</sub> (mm)	Dynamic load, C	Static load, C <sub>0</sub>	d <sub>a</sub>	du	D <sub>a</sub>	C <sub>a</sub> (max)
30	55	10	CRBB 03010	1.5	8.2	9.2	35	34.4	46.8	0.6
35	60	10	CRBB 03510	1.5	8.5	10	40	39.4	51.8	0.6
40	65	10	CRBB 04010	1.5	9.3	11.6	45	44.4	56.8	0.6
45	70	10	CRBB 04510	1.5	9.6	12.5	50	49.4	61.8	0.6
50	80	13	CRBB 05013	2	18.9	23.4	57.2	55.6	72	0.6
60	90	13	CRBB 06013	2	20.3	27	67	65.6	82	0.6
70	100	13	CRBB 07013	2	21.7	30.6	77	75.6	92	0.6
80	110	13	CRBB 08013	2	22.8	34.2	87	85.6	102	0.6
80	120	16	CRBB 08016	2.5	30.2	44.8	92	89	109	0.6
90	130	16	CRBB 09016	2.5	30.8	47.4	104	99	120	1
90	140	20	CRBB 09020	2.5	39.7	60.2	104	101	120	1
100	140	16	CRBB 10016	2.5	32.5	52.3	112	109	129	1
100	150	20	CRBB 10020	2.5	40.4	63.6	117	111	132	1
110	160	20	CRBB 11020	2.5	42.7	70.2	126	121	143	1
120	150	16	CRBB 12016	2.5	28.1	50.3	126	126	143	1
120	170	20	CRBB 12020	2.5	44.9	76.9	136	131	153	1.5
120	180	25	CRBB 12025	2.5	66.3	109	138	134	158	1.5
130	190	25	CRBB 13025	2.5	67.8	114.8	148	144	168	1.5
140	200	25	CRBB 14025	2.5	69.5	120.6	161	154	178	1.5
150	210	25	CRBB 15025	2.5	73.1	131.9	168	164	188	1.5
150	230	30	CRBB 15030	3	114.3	187.3	181	168.5	198	1.5
160	220	25	CRBB 16025	2.5	74.5	137.7	181	174	198	1.5
170	220	20	CRBB 17020	2.5	52.3	103.6	183	181	203	1.5
180	240	25	CRBB 18025	2.5	79.6	154.8	198	194	218	1.5
190	240	25	CRBB 19025	2.5	54.5	113.6	203	203	223	1
200	260	25	CRBB 20025	2.5	82.3	166.4	218	214	238	2
200	280	30	CRBB 20030	3	122.9	242	231	218.5	248	2
200	295	35	CRBB 20035	3	155.9	277.4	238	222.5	258	2
220	280	25	CRBB 22025	2.5	86.3	183.5	237	234	259	2
240	300	25	CRBB 24025	2.5	90.5	200.6	257	254	279	2
250	310	25	CRBB 25025	2.5	91.6	206.4	267	264	289	2
250	330	30	CRBB 25030	3	142	286.2	280	268.5	299	2
250	355	40	CRBB 25040	4	207	391.8	289	275	311	2
300	360	25	CRBB 30025	2.5	100.6	246.5	317	314	339	2.5
300	395	35	CRBB 30035	3	191.6	407.8	337	322.5	359	2.5
300	405	40	CRBB 30040	4	227	465.8	339	325	361	2.5
400	480	35	CRBB 40035	3	219.4	523.9	426	415.5	447	2.5

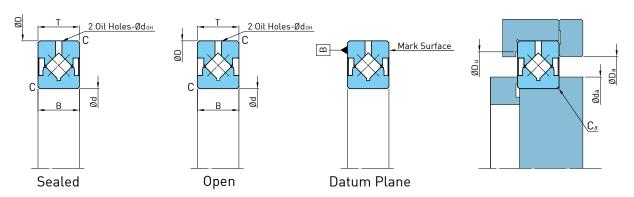
Notes: 1. The basic load ratings are based on ISO76 / ISO281.

<sup>2.</sup> For specific dimensional requirements, please contact HIWIN.

<sup>3.</sup> The outer ring datum plane B is for customer use, specification and product series number are marked on the surface.

## **CRBC Product Specification**

• High rigidity type (CRBC), the bore diameter is 20~400 mm, sealed and open type.



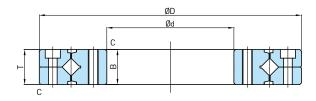
Dimensions (mm)				Basic loa (k	9	Mounting dimensions (mm)				
Inner diameter (d)	Outer diameter (D)	Width (B, T)	Bearing No.	Oil holes, d <sub>oH</sub> (mm)	Dynamic load, C	Static load, C <sub>0</sub>	$d_{a}$	$D_a$	Du	C <sub>a</sub> (max)
20	36	8	CRBC 02008	1.5	4.1	4	22.9	30.8	32	0.6
25	41	8	CRBC 02508	1.5	4.5	4.8	27.9	35.8	37	0.6
30	55	10	CRBC 03010	1.5	8.2	9.2	35	46.8	47.5	0.6
35	60	10	CRBC 03510	1.5	8.5	10	40	51.8	52.5	0.6
40	65	10	CRBC 04010	1.5	9.3	11.6	45	56.8	57.5	0.6
45	70	10	CRBC 04510	1.5	9.6	12.5	50	61.8	62.5	0.6
50	80	13	CRBC 05013	2	18.9	23.4	57.2	72	74.2	0.6
60	90	13	CRBC 06013	2	20.3	27	67	82	84.2	0.6
70	100	13	CRBC 07013	2	21.7	30.6	77	92	94.2	0.6
80	110	13	CRBC 08013	2	22.8	34.2	87	102	104.2	0.6
80	120	16	CRBC 08016	2.5	30.2	44.8	92	109	111.2	0.6
90	130	16	CRBC 09016	2.5	30.8	47.4	104	120	121.2	1
90	140	20	CRBC 09020	2.5	39.7	60.2	104	120	126.8	1
100	140	16	CRBC 10016	2.5	32.5	52.3	112	129	131.2	1
100	150	20	CRBC 10020	2.5	40.4	63.6	117	132	137.8	1
110	160	20	CRBC 11020	2.5	42.7	70.2	126	143	147.8	1
120	150	16	CRBC 12016	2.5	28.1	50.3	126	143	144	1
120	170	20	CRBC 12020	2.5	44.9	76.9	136	153	157.8	1.5
120	180	25	CRBC 12025	2.5	66.3	109	138	158	166	1.5
130	190	25	CRBC 13025	2.5	67.8	114.8	148	168	176	1.5
140	200	25	CRBC 14025	2.5	69.5	120.6	161	178	186	1.5
150	210	25	CRBC 15025	2.5	73.1	131.9	168	188	196	1.5
400	480	35	CRBC 40035	3	219.4	523.9	426	447	464.5	2.5

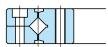
Notes: 1. The basic load ratings are based on ISO76 / ISO281.

- 2. For specific dimensional requirements, please contact HIWIN.
- 3. The outer ring datum plane B is for customer use, specification and product series number are marked on the surface.

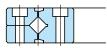
## **CRBD Product Specification**

• Split outer ring with mounting holes (CRBD), the bore diameter is 20~160 mm, sealed and open type.

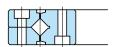




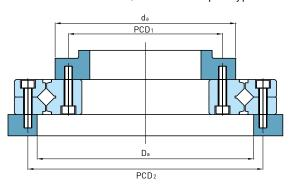
A type : Thread holes on inner ring ,sink holes on outer ring. CRBD 02012 A  $\sim$  CRBD 16035 A

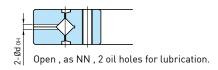


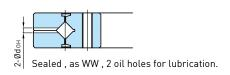
B type : Sink holes on inner ring and outer ring , same dire ction. CRBD 08022 B  $\sim$  CRBD 16035 B



C type : Sink holes on inner ring and outer ring , reverse direction. CRBD 08022 C  $\sim$  CRBD 16035 C







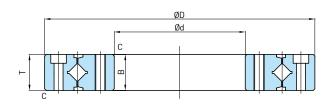
	Dimensions (mm)		Bearing No.	Dimensions of mounting holes (mm)					Basic load Ratings (kN)		nting nsions nm)		
Inner dia.	Outer dia.	Width	Chamfer	Oil holes	Dearing No.		Inner rings		Outer rings	Dynamic	Static	$d_a$	$D_a$
(d)	(D)	(B, T)	(c <sub>min</sub> )	(d <sub>OH</sub> )		PCD <sub>1</sub>	Mounting holes	$PCD_2$	Mounting holes	load, C	load, C <sub>0</sub>	u <sub>a</sub>	D <sub>a</sub>
20	70	12	0.6	3	CRBD 02012 A	28	6-M3 through	57	6-ø3.4 through ø6.5 counter bore depth 3.3	8.26	9.16	35	47
35	95	15	0.6	3	CRBD 03515 A	45	8-M4 through	83	8-ø4.5 through ø8 counter bore depth 4.4	18.9	23.4	57	73
55	120	15	0.6	3	CRBD 05515 A	65	8-M5 through	105	8-ø5.5 through ø9.5 counter bore depth 5.4	21.7	30.6	77	92
					CRBD 08022 A	10-M5 through		10-ø5.5 through					
80	165	22	1	3	CRBD 08022 B	97	10-ø5.5 through ø9.5 counter bore	148	ø9.5 counter bore	counter bore 40.4	63.6	117	132
					CRBD 08022 C		depth 5.4		depth 5.4				
					CRBD 09025 A		12-M8 through		12-ø9 through				
90	210	25	1.5	3	CRBD 09025 B	112	12-ø9 through	187	ø14 counter bore	46	80.2	139	157
					CRBD 09025 C		ø14 counter bore depth 8.6		depth 8.6				
					CRBD 11528 A		12-M8 through		12-ø9 through ø14				
115	240	28	1.5	3	CRBD 11528 B	139	12-ø9 through	217	counter bore	73.1	131.9	168	188
					CRBD 11528 C		ø14 counter bore depth 8.6		depth 8.6				
					CRBD 16035 A		12-M10 through		12-ø11 through				238
160	295	35	2	6	CRBD 16035 B	184	12-ø11 through	270	ø17.5 counter bore	102	192.3	218	
					CRBD 16035 C		ø17.5 counter bore depth 10.8		depth 10.8				

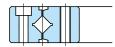
Notes: 1. The basic load ratings are based on ISO76 / ISO281.

2. For specific dimensional requirements, please contact HIWIN.

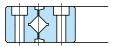
## **CRBE Product Specification**

• High rigidity with mounting holes (CRBE), the bore diameter is 20~210 mm, sealed and open type.

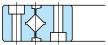




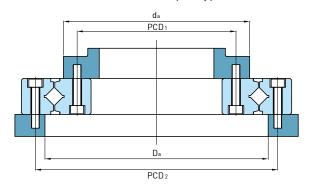
A type : Thread holes on inner ring , sink holes on outer ring. CRBE 02012 A  $\sim$  CRBE 21040 A

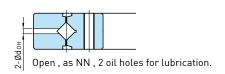


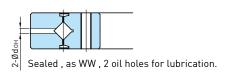
B type : Sink holes on inner ring and outer ring , same direction. CRBE 08022 B  $\sim$  CRBE 21040 B



C type : Sink holes on inner ring and outer ring , reverse direction. CRBE 08022 C  $\sim$  CRBE 21040 C







	Dir	mensions (mm)			Bearing No.		Dimensions of moun	ting ho	les (mm)	Basic Ratir (kN	ngs	Mour dimer (m	
Inner dia.	Outer dia.	Width	Chamfer	Oil holes	Dearing No.		Inner rings		Outer rings	Dynamic	Static	al	D
(d)	(D)	(B, T)	(c <sub>min</sub> )	(d <sub>OH</sub> )		PCD <sub>1</sub>	Mounting holes	PCD <sub>2</sub>	Mounting holes	load, C	load, C <sub>0</sub>	d <sub>a</sub>	D <sub>a</sub>
20	70	12	0.6	3	CRBE 02012 A	28	6-M3 through	57	6-ø3.4 through ø6.5 counter bore depth 3.3	8.26	9.16	35	47
35	95	15	0.6	3	CRBE 03515 A	45	8-M4 through	83	8-ø4.5 through ø8 counter bore depth 4.4	18.9	23.4	57	73
55	120	15	0.6	3	CRBE 05515 A	65	8-M5 through	105	8-ø5.5 through ø9.5 counter bore depth 5.4	21.7	30.6	77	92
					CRBE 08022 A	2 A	10-M5 through	148	10-ø5.5 through ø9.5 counter bore depth 5.4				
80	165	22	1	3	CRBE 08022 B CRBE 08022 C	97	10-ø5.5 through ø9.5 counter bore depth 5.4			40.4	63.6	117	132
					CRBE 09025 A		12-M8 through	12-ø9 through 187 ø14 counter bore	12-ø9 through				
90	210	25	1.5	3	CRBE 09025 B	112	12-ø9 through ø14		46	80.2	139	157	
					CRBE 09025 C		counter bore depth 8.6		depth 8.6				
					CRBE 11528 A		12-M8 through		12-ø9 through ø14				
115	240	28	1.5	3	CRBE 11528 B	139	12-ø9 through ø14	217	counter bore	73.1	131.9	168	188
					CRBE 11528 C		counter bore depth 8.6		depth 8.6				
					CRBE 16035 A		12-M10 through		12-ø11 through				
160	295	35	2	6	CRBE 16035 B	184	12-ø11 through ø17.5	270	ø17.5 counter bore	102	192.3	218	238
					CRBE 16035 C		counter bore depth 10.8		depth 10.8				
			3	16-M12 through		16-ø14 through							
210	380	40	2.5	6	CRBE 21040 B	240	16-ø14 through ø20	350		142	286.2	277	299
					CRBE 21040 C		counter bore depth 13		depth 13				

Notes: 1. The basic load ratings are based on ISO76 / ISO281.

<sup>2.</sup> For specific dimensional requirements, please contact HIWIN.

## **Crossed Roller Bearings Technical Information**

Publication Date: January 2011, first edition Print Date: January 2019, 4th edition

- 1. HIWIN is a registered trademark of HIWIN Technologies Corp. For your protection, avoid buying counterfeit products from unknown sources.
- 2. Actual products may differ from specifications and photos provided in this catalog. These differences may be the result of various factors including product improvements.
- 3. HIWIN will not sell or export products or processes restricted under the "Foreign Trade Act" or related regulations. Export of restricted products should be approved by proper authorities in accordance with relevant laws and shall not be used to manufacture or develop nuclear, biochemical, missiles or other weapons.
- $4. \ HIWIN \ website for patented product \ directory: http://www.hiwin.tw/Products/Products\_patents.aspx$





HIWIN GmbH OFFENBURG, GERMANY www.hiwin.de www.hiwin.eu info@hiwin.de

HIWIN JAPAN
KOBE · TOKYO · NAGOYA · NAGANO ·
TOHOKU · SHIZUOKA · HOKURIKU ·
HIROSHIMA · FUKUOKA · KUMAMOTO,
JAPAN
www.hiwin.co.jp
info@hiwin.co.jp

HIWIN USA CHICAGO, U.S.A. www.hiwin.com info@hiwin.com

HIWIN Srl BRUGHERIO, ITALY www.hiwin.it info@hiwin.it HIWIN Schweiz GmbH JONA, SWITZERLAND www.hiwin.ch info@hiwin.ch

HIWIN s.r.o. BRNO, CZECH REPUBLIC www.hiwin.cz info@hiwin.cz

HIWIN SINGAPORE SINGAPORE www.hiwin.sg info@hiwin.sg HIWIN KOREA SUWON · MASAN, KOREA www.hiwin.kr info@hiwin.kr

HIWIN CHINA SUZHOU, CHINA www.hiwin.cn info@hiwin.cn

Mega-Fabs Motion Systems, Ltd. HAIFA, ISRAEL www.mega-fabs.com info@mega-fabs.com

#### HIWIN TECHNOLOGIES CORP.

No. 7, Jingke Road, Taichung Precision Machinery Park, Taichung 40852, Taiwan Tel: +886-4-23594510 Fax: +886-4-23594420 www.hiwin.tw business@hiwin.tw